





Operating Plan and Budget Working Group

Dublin | 18 October 2015

Agenda

1

WG purpose, approach & desired outcome

15mins

2

Revenue FY15 results, FY16 budget & FY17 model

45mins

3

USG Stewardship
Transition

45mins

4

FY17 OP&B Process
Lessons Learned,
Requirements, Content/
Format & Calendar
30mins

5

Action Items & Next steps

15mins



FY17 OP&B WG Purpose, Approach and Desired Outcome



Purpose/ Approach/ Desired Outcome



Purpose

Not a consultation, no representation role Participation based on interest and competence Second year session single as a step in the budget process



Approach

Timing of ICANN54: Early in the budget process before development of budget.

Review the process and budget assumptions from the point of view of ICANN's management Constructive input: Comments, criticism proposals




Desired outcome

Deepen mutual understanding and involvement between community and staff

Contribution on budget assumptions for FY17 to be materialized in a list of follow up actions and recommendations to ICANN's management

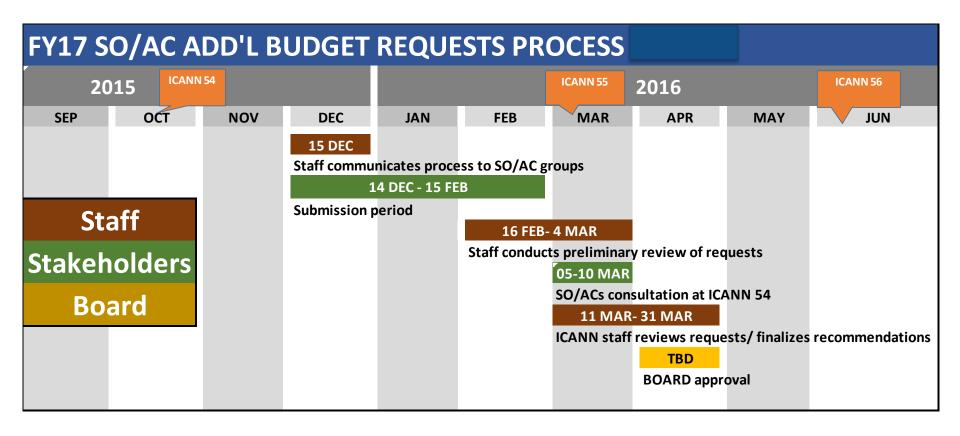


Process Overview & Timeline (1 of 2)





Process Overview & Timeline (2 of 2)





FY 17 Challenges ⇐⇒ Key Success Factors

1

USG Transition?

- Coordinate assumptions with Staff – Board – Community
- Communicate extensively
- Monitor costs closely

4

Functional & SO/AC budgets?

- Identify functional areas of ICANN for which budgets should be clearly defined
- Develop model for defining budget by SO/AC group

2

New CEO?

- Draft completed/published by new CEO arrival
- Detailed briefing at arrival
- Increase contingency

5

Tight timeline?

- Early information/communication
- Clear/comprehensive calendar
- Discipline

3

Operating / Strategic plan update?

- New and additional step in the process
- Planning and communication required



Resource limitation?

- Marginal revenue increase
- New gTLD allocation "coming back"
- Reserve Fund "replenishment"
- Require more planning, including long term.





FY17 Revenue - Principles / Approach

- Realistic estimates based on historical trends and estimated "baseline" scenario for New gTLD
- New gTLD transaction levels estimated using average growth pattern of earlier-launched strings
- Delegation dates estimated from contracting dates/deadlines.
- Legacy transaction levels based on historical trends (using quarterly billing seasonal trends)
- Assumed no change to fee schedule/structure in FY17



FY15-16 Revenue

ICANN OPERATIONS

Unaudited

In US\$ Millions	FY15 Budget	FY15 Actual	FY16 Budget
Registry Fees	\$63	\$59	\$69
Transaction-based Fees	46	47	49
Fixed Fees	17	12	20
Registrar Fees	\$37	\$39	\$40
Transaction-based Fees	29	29	30
Fixed Fees	8	10	10
Other	4	4	4
Total Revenue	\$104	\$102	\$113



FY15-16 Transaction Volumes

ICANN OPERATIONS

	FY15 Budget	FY15 Actual	FY16 Budget
# of Transactions (in M)	163.9	158.7	166.7
Legacy TLDs	148.1	151.3	151.7
New gTLDs – Total	15.8	7.4	15.0
New gTLDs - Billable	10.7	3.6	6.7



FY15-16 # Contracted Parties

ICANN OPERATIONS

	FY15 Budget	FY15 Actual	FY16 Budget
Total # of Contracted Parties (Beg./End Yr.)	1,331 – 2,130	1,642 - 2,414	2,120 - 2.573
# Legacy gTLDs	18	18	18
# New gTLDs (delegated)	344 - 1,012	473 - 679	602 - 945
# Registrars	969- 1,100	1,151 - 1,717	1,550 - 1,610



Average Transactions Per TLD

	# of TLDs	FY15 Actual Transaction
Average Transactions Per TLD		
Legacy TLDs	18	8.4m
# New gTLDs-Reporting	443	17,000
# New gTLDs - Billable	21	171,000



Revenue Assumptions

Revenue type	Baseline scenario	High scenario	Low Scenario		
	Registrar accreditation				
Application fees	Assumptions on new applicants using historical trend multiplied by the existing application fee.	TBD	TBD		
Accreditation fees	on fees # of new registrars to be added to existing base at the end of FY16 multiplied by the existing annual fee.				
Per registrar var. fee	TBD	TBD			
	Legacy TLDs				
Transaction volumes		TBD	TBD		
New TLDs					
New gTLDs Delegations	Expected delegation dates will be estimated for each TLD based on the current status of the applications and 3 broad categories (early adopters / standard average / brands)	TBD	TBD		
Transaction volumes	Based on averages to date	TBD	TBD		



USG Stewardship Transition: planning



FY16 Initiative costs

- Budgeted envelope: \$7m
- Includes both transition and implementation costs
- Shared monitoring of legal advice cost CWG/CCWG/ICANN



ICANN Planning process

- Planning timeline designed for published draft OP&B early March
- Timeline requires finalized PTI/Accountability budget impacts by January 2016
- Preliminary estimates of USG
 Transition impacts to be included



Status of proposals

- ICG and CCWG proposals being finalized
- PTI budget is one of the items under discussion
- PTI/ICANN budget dependent on implementation details of the PTI structure.

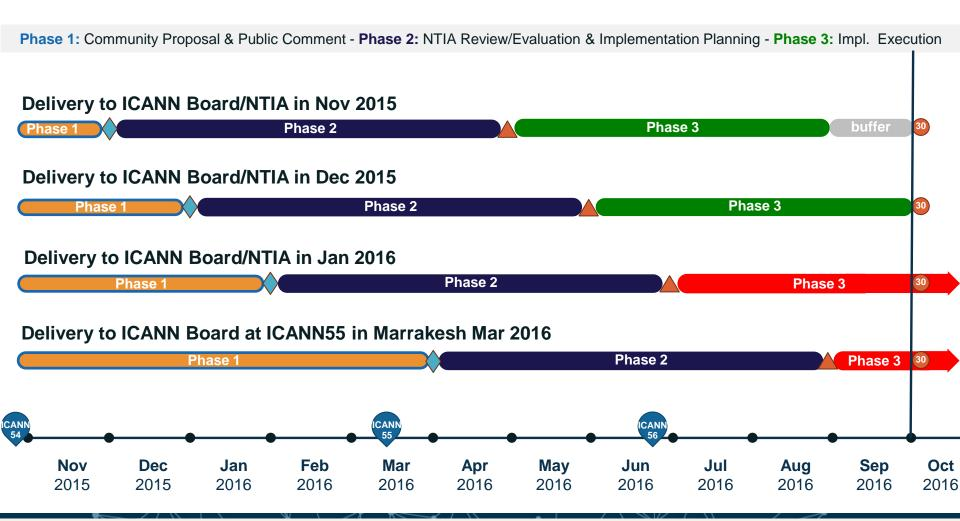


- Organizes interaction with Community for implementation
- Produces the successive versions of USG Transition budget (PTI/Accountability) in collaboration with Community
- Full integration/coordination with ICANN budget process



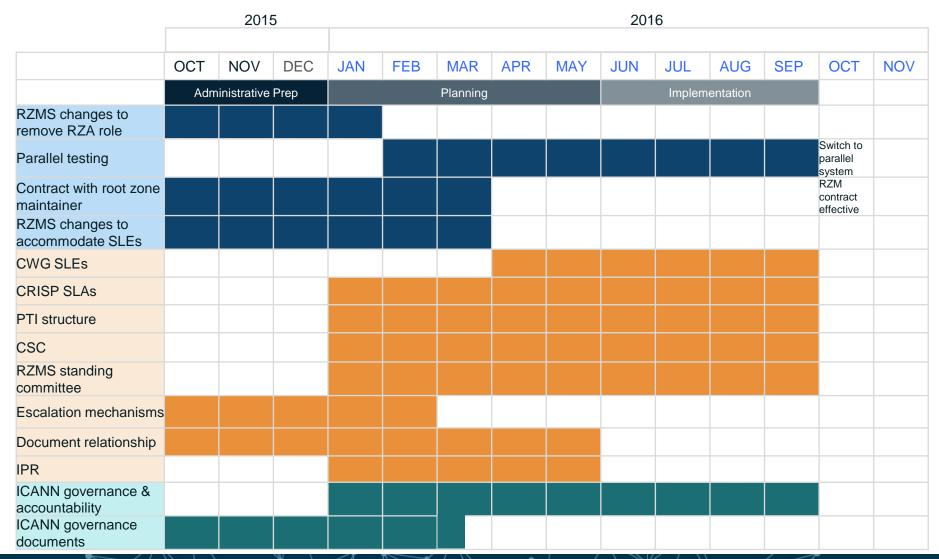
USG Stewardship Transition (1 of 2)

Effect of Possible Delays on Overall Timeline



USG Stewardship Transition (2 of 2)

Implementation Timeline – Proposals Delivered in Dec 2015





US Dollars in millions	FY16 Budget	FY15 Actual	FY15 Budget
Direct Costs (IANA department)	2.8	2.4	2.4
Direct Costs (Shared resources)	2.5	2.0	1.9
Support functions allocation	2.2	2.1	2.0
Total Functional costs of IANA Operations	7.5	6.5	6.3

See appendix for details on types of costs included in each category.



FY17 OP&B Process
Lessons Learned from FY16,
FY17 Requirements,
Content/ Format & Calendar



Planning Cycle





FY16 Process – Lessons Learned

What we should continue:

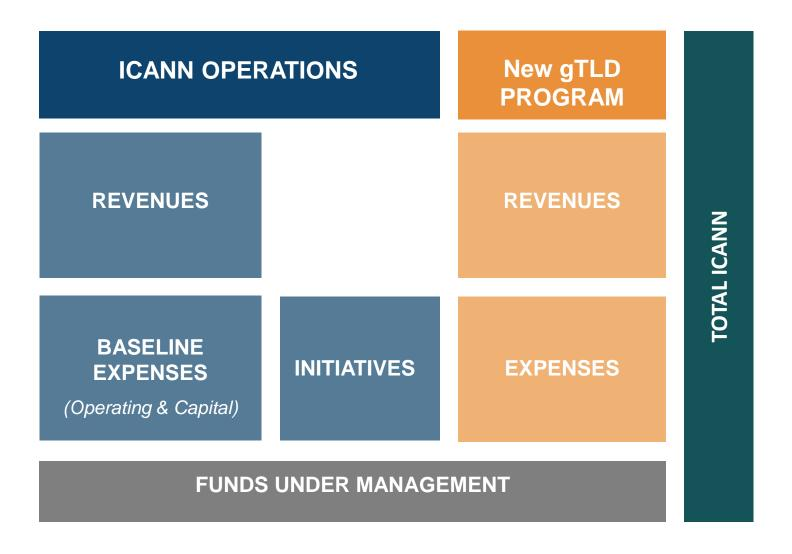
- Annual Operating Plan and Budget derived from the 5-Year Operating Plan
- Advanced scheduled: earlier start, earlier Community/Staff interaction, earlier public comment period
- Interactive engagement: F2F working group session
- Improved communication on public comments and draft responses
- Involvement of Board in public comment process, improving Board accountability

What we should improve:

- Interaction with community was limited to SO/AC members = Need to expand participation
- Communication on the USG transition project monitoring and costs
- Integrate more and better the KPIs into the planning process



Total ICANN Overview





Initiatives - Description

- Baseline: <u>funded by Revenue</u>
 - → All on-going activities and projects of the organization to fulfill its core mission.
- Initiatives: funded by Reserve Fund
 - → Major projects not in baseline that are deemed to be critical and necessary by the Community (Staff, Board & Stakeholders), or
 - → A major program that may lead to on-going work that increases the Baseline ... examples: new gTLD program (round 1, round 2,...), USG transition, ATRT2,...



Operating Plan & Budget-Content/ Format 1/2



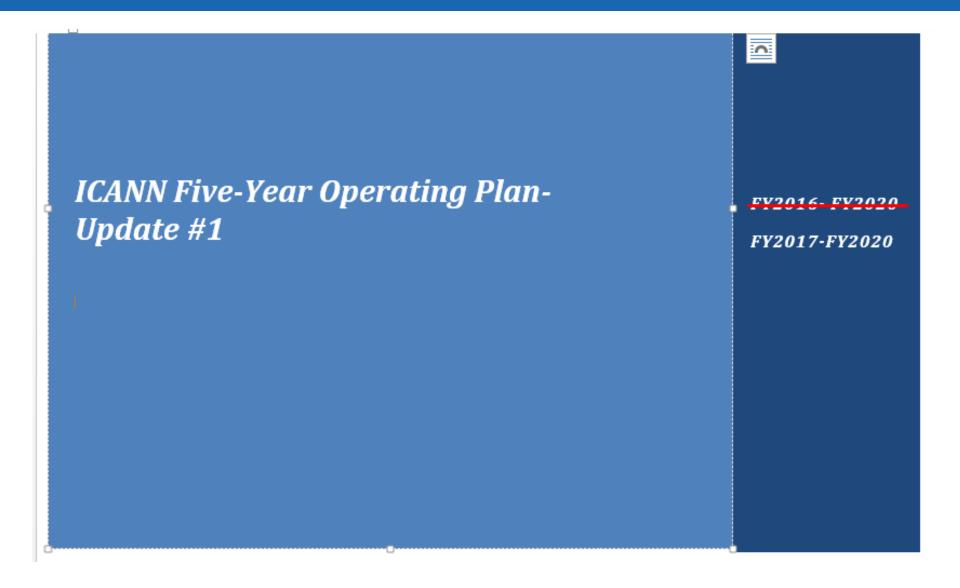
In	ntroduction				
1	ICANN OPERATIONS	8			
	1.1 Resource Utilization	8			
	1.2 Revenues	9			
	1.3 Operating Expenses (Excludes Initiatives)	13			
	1.4 Capital Expenses	15			
	1.5 Initiatives	16			
	1.6 Risks and Opportunities	19			
2	NEW gTLD PROGRAM	20			
	2.1 New gTLD Financial Summary	20			
	2.2 New gTLD Program* Multi-year View	22			
	2.3 New gTLD Program* – Revenue Variance Analysis	24			
	2.4 New gTLD Program* – Operating Expenses Variance Analysis	25			
3	TOTAL ICANN OVERVIEW	26			
	3.1 Resource Utilization (including Initiatives)	26			
	3.2 Headcount – 3-Year Overview	27			

Operating Plan & Budget-Content/ Format 2/2

4	FY16 Operating Plan & BUDGET – Description	ICANN 28
	4.1 OBJECTIVE 1: Evolve and further globalize ICANN	30
	4.2 OBJECTIVE 2: Support a healthy, stable, and resilient unique identifier ecosystem	36
	4.3 OBJECTIVE 3: Advance organizational, technological and operational excellence.	46
	4.4 OBJECTIVE 4: Promote ICANN's role and multistakeholder approach	51
	4.5 OBJECTIVE 5: Develop and implement a global public interest framework bounded by ICANN's mission	56
5	APPENDIX	64
	5.1 FY16 Budget by project	64
	5.2 Statement of Activities – Total ICANN	65
	5.3 Registrar Fees	66
	5.4 Summary of changes	69



FY 17 = Update # 1





Five-Year Operating Plan – Objective Focus



Evolve and further **globalize** ICANN.



Promote ICANN's role and **multistakeholder** approach.



2 Support a healthy, stable, and resilient unique identifier ecosystem.



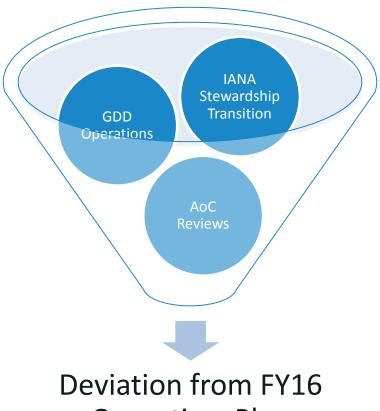
Develop and implement a **global public interest** framework bounded by ICANN's mission.



Advance **organizational**, **technological** and **operational excellence**.



Five Year Operating Plan – FY16 Changes



Operating Plan



FY16 Forecasted Summary Results - Sample

Objective 1

Obj	Phasing Planned	Status - TBD
1.1	1. Integrate global and regional communications strategies.	Complete
	2. Comprehensive regional engagement plans and strategies covering most ICANN regions.	Carry Over to FY17
	3. Further distribute ICANN functions at hub offices.	In works
1.2	1. Implement global stakeholder engagement (GSE) web tools for supporting stakeholder engagement activities at regional and local level.	
	2. Examine effectiveness of regional strategies launched in FY13-FY14.	
1.3	1. Complete a comprehensive inventory of all resources and capabilities that ICANN provides to the current stakeholder communities.	
	2. Complete a comprehensive assessment of delivery of all resources and capabilities that are provided to the stakeholders.	



Five Year Operating Plan – FY16 Changes





Update Sample Page



Strategic Objective 1 - Evolve and further globalize ICANN.

Strategic Goal 1.1 Further globalize and regionalize ICANN functions.

Portfolios: Review and edit as needed

- 1. Raising Stakeholder Awareness of ICANN Worldwide
- 2. Engagement Planning

Key Performance Indicators (Metrics): Review and edit as needed

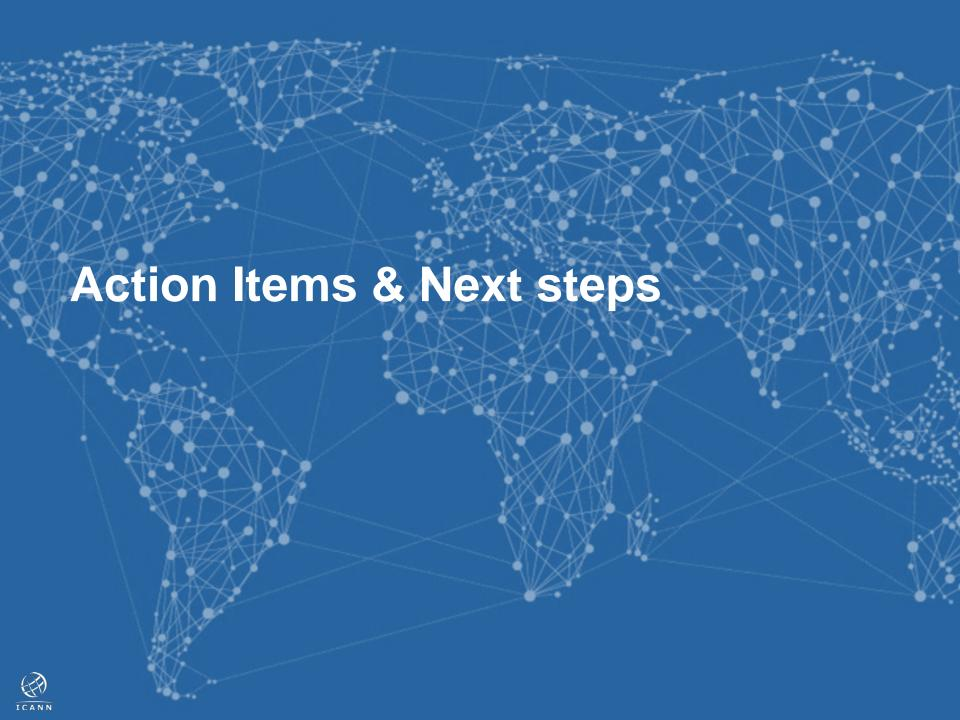
- Stakeholder engagement index (e.g., Fellowship (new/alumni/coach/mentor); ICANN language services timeliness, effectiveness and
 efficiency; Language Localization; Meetings Statistics (current statistics on newcomers, by stakeholder group); Tracking newcomers;
 Regional participation in SO/AC groups (data provided by Policy team GAC data provided by Government Engagement); Stakeholder
 Engagement Heat map)
- XX % of ICANN organizational functions performed across ICANN

Dependencies: Review and edit as needed

- Sufficient funding for media tracking and communications activities to understand success in globalizing ICANN
- 2. Communications needs may increase/Global Stakeholder Engagement (GSE) focus may shift in event of additional round of new gTLDs during the Five-Year Operating Plan

Phasing: Remove FY16 and edit as needed FY17-20

FY16	Integrate global and regional communications strategies.				
Delete	2. Comprehensive regional engagement plans and strategies covering most ICANN regions.				
	3. Further distribute ICANN functions at hub offices.				
FY17	1. Sustain implementation of communications strategy.				
Edit	2. Wide awareness raising and educational effort if supporting ICANN with another new gTLD round.				
	3. Examine how hubs and engagement offices are supporting ICANN globalization.				
FY18	Reevaluate communications strategy, refresh social media tools and reevaluate ROI from existing platforms.				
Edit	2. Conduct mapping of community to regional engagement; implement recommendations resulting from examination of ICANN hub				
	office and engagement site support of ICANN globalization.				
FY19	1. Implement integrated global and regional communications strategies in support of ICANN strategies.				
Edit	2. Implement improvements for global stakeholder engagement (GSE) based on community mapping in FY18.				
FY20	Conduct holistic evaluation of ongoing integrated global and regional communications strategies.				
Edit	2. Survey community on GSE engagement and support of community engagement at high level.				
	3. Implement improvements on review of GSE web, CRM tools from 2019.				



Action Items & Next steps

- Produce a summary of actions and recommendations by 23 Oct
- Organize a webinar to present Revenue assumptions TBD
- Organize a webinar to present Expense assumptions TBD

⊙ ...,





General Assumptions

The IANA cost estimate corresponds to a "fully absorbed" IANA Operations cost for ICANN. It therefore reflects the benefit of leveraging economies of scale from ICANN's infrastructure and expertise of other functions. The fully absorbed IANA Operations cost within another entity would be different, as would be a "standalone" cost estimate as the cost of a fully operational and mature IT infrastructure would be higher, economies of scale would not exist, and additional costs of operating a separate organization would be created (relative for example to governance, communication, reporting,...).

The analysis includes a placeholder estimate for the annual depreciation of assets, but does not include any capital costs, or representation of the value of the capital assets that are currently supporting the IANA functions as operated by ICANN.



[A] Direct Costs (IANA department)

These costs cover direct and dedicated personnel and associated costs assigned to delivering the IANA functions: registration and maintenance of protocol parameter registries; allocation of Internet numbers and the maintenance of the Internet number registries; validation and processing of root zone change requests as well as maintenance of the root zone registry; management of the .int and .arpa domains; and holder of the root zone key signing key for the security of the DNS root zone.



[C] Support functions allocation

Within ICANN, other departments than the IANA department perform or participate to processes directly related to the delivery of the IANA functions.

The costs of the activities carried out by other departments to perform the IANA Operations were evaluated by each department's budget owners by identifying the direct external costs (professional services, infrastructure,...), and estimating the time spent by personnel from the department on the identified activities valued at the annual cost of each employee (base+benefits).

See in Appendix the full description of the activities that are carried out by those departments, which are summarized below:

- Request processing IT
- Root Key Signing IT, Registry technical Services, SSR, GSE
- IANA Website IT, Legal, Web-admin
- Protection of data and systems IT, Security, Legal
- Continuity and Contingency of service IT
- Conflict of Interest assertions IT, Legal
- Monthly reporting of performance IT, Legal, Gov. Engagement
- Administrative support (shared with Compliance)
- Annual updates to Agreements Legal

The Direct costs of shared resources also include a placeholder estimate for the depreciation costs of capital assets.



[C] Support functions allocation

Support functions which organize the ability for operational activities to be carried out. The total costs of these functions [D], after excluding the shared from those functions included in [B], were divided by the total costs of operational functions [E], to determine a percentage of support functions ([D]+[E]= total costs of ICANN Operations). This percentage was then applied to the total costs of IANA (both IANA department direct costs and shared resources direct costs as defined above), to determine a cost of support function allocated to IANA. This cost [C] is additive to [A] and [B].

List of functions included:

- Executive
- Communications
- Operations (HR, Finance, Procurement, ERM, PMO/BI, HR development, Operations Executive, Administrative / Real Estate)
- IT (cyber-security, admin, infrastructure, PMO, Staff facing solutions)
- Governance support (Legal, Board support, Nomcom)



US Dollars in millions	FY16 Budget	FY15 Actuals	FY15 Budget	Description
[A] Direct Costs (IANA department)	\$2.8	\$2.4	\$2.4	These costs cover direct and dedicated personnel (12 employees) and associated costs assigned to delivering the IANA functions: registration and maintenance of protocol parameter registries; allocation of Internet numbers and the maintenance of the Internet number registries; validation and processing of root zone change requests as well as maintenance of the root zone registry; management of the .int and .arpa domains; and holder of the root zone key signing key for the security of the DNS root zone.
[B] Direct Costs (Shared resources)	\$2.5	\$2.0	\$1.9	Within ICANN, other departments than the IANA department perform or participate to processes directly related to the delivery of the IANA functions. The costs of the activities carried out by other departments to perform the IANA Operations were evaluated by each department's budget owners by identifying the direct external costs (professional services, infrastructure,), and estimating the time spent by personnel from the department on the identified activities valued at the annual cost of each employee (base+benefits). See in Appendix the full description of the activities that are carried out by those departments, which are summarized below: Request processing - IT Root Key Signing - IT, Registry technical Services, SSR, GSE IANA Website - IT, Legal, Web-admin Protection of data and systems - IT, Security, Legal Continuity and Contingency of service - IT Conflict of Interest assertions - IT, Legal Monthly reporting of performance - IT, Legal, Gov. Engagement Administrative support (shared with Compliance) Annual updates to Agreements - Legal The Direct costs of shared resources also include a placeholder estimate for the depreciation costs of
[C] Support functions allocation	\$2.2	\$2.1	\$2.0	Support functions which organize the ability for operational activities to be carried out. The total costs of these functions [D], after excluding the shared resources from those functions included in [B], were divided by the total costs of operational functions [E], to determine a percentage of support functions ([D]+[E]= total costs of ICANN Operations). This percentage was then applied to the total costs of IANA (both IANA department direct costs and shared resources direct costs as defined above), to determine a cost of support function allocated to IANA. This cost [C] is additive to [A] and [B]. List of functions included: - Executive - Communications - Operations (HR, Finance, Procurement, ERM, PMO/BI, HR development, Operations Executive, Administrative / Real Estate) - IT (cyber-security, admin, infrastructure, PMO, Staff facing solutions) - Governance support (Legal, Board support, Nomcom)
Total Functional costs of IANA Operations	\$7.5	\$6.5	\$6.3	

