

Habits of excellence: why are European ccTLD abuse rates so low?

# Roadmap

- Who we are
- Background to the project
- Sources and methods
- Results
- Conclusions
- Q&A



### What is the DNS Research Federation?

- A UK non profit
- Mission: to advance the understanding of the Domain Name System's impact on cybersecurity, policy and technical standards.
- Achieving our mission through:
  - Education and research
  - Improving access to data
  - Engagement in technical standards



## Background

- NIS2 WHOIS and data verification procedures; reflecting best practices used within the industry
- The BC and IPC wanted to learn more about EU ccTLDs:
  - Comparative abuse rates
  - Abuse rates and market share
  - Impact of demonstrated effective practices
  - Other factors?



### Sources and methods

- DAP.LIVE data:
  - gTLD zones and DomainTools for ccTLD numbers
  - OpenPhish, APWG, Abuse.ch URLhaus Project, Spamhaus
- Desk based research: ccTLD numbers, pricing, population size
- CENTR study on EU ccTLD data habits; European Commission study on DNS Abuse
- What did we measure, and how did we define abuse?
  - Phishing, malware and spam only
  - Counted distinct/unique domain names found on each abuse list
  - ⇒ January 1 through December 31, 2022.



# Results



**Abuse Total** = All reports across Phishing, Malware, and Spam

**Abuse Rate** = Abuse total / Total registrations

**Global Rate** = Average Abuse Rate

Average Abuse Rate by TLD Type

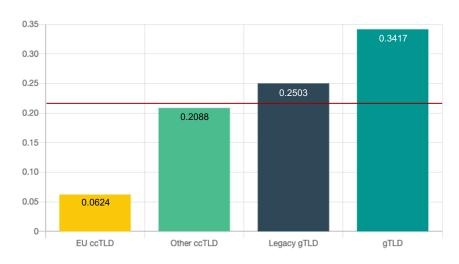
.COM Cost Price \$8.97 Average EU Price \$8.64

| TLD TYPE          | ABUSE RATE    | DIFFERENCE |
|-------------------|---------------|------------|
| gTLD              | 个 0.3417%     | + 0.1206%  |
| Legacy gTLD       | 个 0.2503%     | + 0.0292%  |
| Global Abuse Rate | = 0.2211%     |            |
| Other ccTLD       | ( ↓ 0.2088% ) | - 0.0124%  |
| EU ccTLD          | ↓ 0.0624%     | - 0.1587%  |



# The EU ccTLD abuse rates are the lowest of any TLD bloc within the global market.

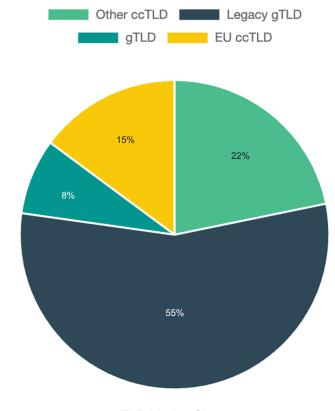
### Average Abuse Rate by TLD Type



——— Average global abuse rate



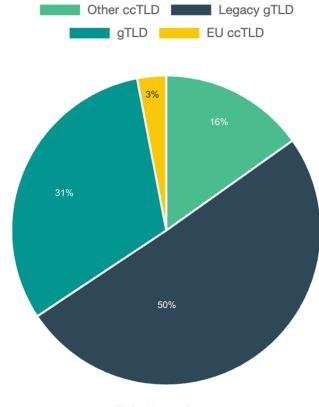
The EU ccTLD abuse rates are significantly lower than the market share of the EU ccTLDs







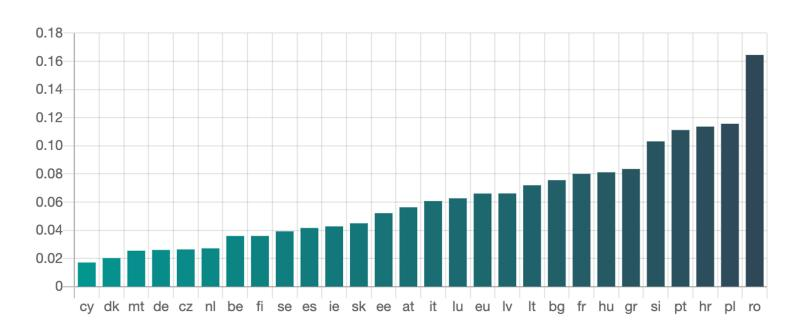
The EU ccTLD abuse rates are significantly lower than the market share of the EU ccTLDs







### EU ccTLD - combined abuse rates (%) for spam, phishing, malware



# Correlation with anti-abuse measures?



# CENTR report - key findings

- Approximately 50% undertake automated syntax validation on registration of domain
- Diverse measures across the EU ccTLDs
- Only 20% undertake systematic identity verification
- Ad hoc checks the most common
- Lack of standardised, pan-European electronic identity processes.



|  |       |                  | Data verification (from CENTR report) |        |              | Derived from text of CENTR report |   |  |  |                             |
|--|-------|------------------|---------------------------------------|--------|--------------|-----------------------------------|---|--|--|-----------------------------|
|  | ccTLD | Country/Territor | At registration                       | Ad hoc | Periodically | Use eID                           | External verification services / checks | Require<br>address in<br>country /<br>region | Checks on<br>postal / phone<br>details / bank<br>account | Copy of registrant passport |
|  | at    | Austria          |                                       |        |              |                                   |   |  |  |                             |
|  | be    | Belgium          |                                       | X      |              | x                                 | X                                       |  |  |                             |
|  | bg    | Bulgaria         |                                       |        |              |                                   |   |  |  |                             |
|  | cz    | Czech Republic   |                                       | X      |              |                                   | X                                       | X  | X  |                             |
|  | су    | Cyprus           |                                       |        |              |                                   |   |  |  |                             |
| de<br>dk                               | de    | Germany          |                                       | X      |              |                                   |   |  |  |                             |
|  | dk    | Denmark          | X                                     | X      |              | X                                 | X                                       |  | X  |                             |
|  | ee    | Estonia          | X                                     | X      | X            |                                   |   |  |  |                             |
|  | es    | Spain            |                                       |        |              |                                   |   |  |  |                             |
|  | eu    | European Union   |                                       | X      |              | X                                 |   |  | X  | X                           |
|  | fi    | Finland          |                                       |        |              |                                   |   |  |  |                             |
| fr                                     | fr    | France           |                                       | X      |              |                                   |   |  |  | X                           |
|  | gr    | Greece           |                                       |        |              |                                   |   |  |  |                             |
|  | hr    | Croatia          |                                       |        |              |                                   |   |  |  |                             |
|  | hu    | Hungary          |                                       | X      |              |                                   |   |  |  |                             |
|  | ie    | Ireland          | Х                                     |        | X            |                                   |   |  |  |                             |
|  | it    | Italy            |                                       | X      | X            |                                   |   |  |  |                             |
|  |       | Lithuania        |                                       |        |              |                                   |   |  |  |                             |
|  |       | Luxembourg       |                                       |        |              |                                   |   |  |  |                             |
|  |       | Latvia           |                                       | X      | X            |                                   |   |  |  |                             |
|  |       | Malta            | X                                     | X      |              |                                   |   |  |  |                             |
| nl<br>pl<br>pt<br>ro<br>se<br>si<br>sk |       | Netherlands      |                                       |        |              |                                   | X                                       |  |  | Χ                           |
|  |       | Poland           |                                       |        |              |                                   |   |  |  |                             |
|  |       | Portugal         | X                                     | X      |              |                                   |   |  |  |                             |
|  |       | Romania          |                                       | X      |              |                                   |   |  |  | X                           |
|  |       | Sweden           |                                       |        |              |                                   |   |  |  |                             |
|  |       | Slovenia         |                                       | · ·    |              |                                   |   |  |  |                             |
|  | SK    | Slovak Republic  |                                       | X      |              |                                   |   |  |  |                             |
| IJ <u>니</u>                            | 28    |                  | 7                                     | 14     | 4            | 3                                 | 4                                       | 1  | 3  |                             |

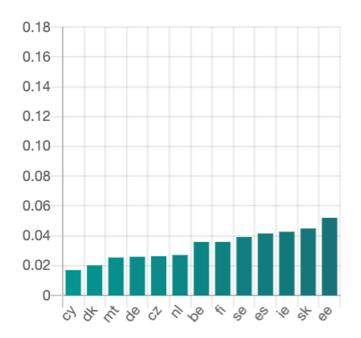
# What other factors might account for the differences?

- Maturity of domestic markets
- Evolving within a data protection environment
- Predominance of not-for-profit models with close links to local stakeholders
- Other quality markers: renewal rates, developed web content
- Pricing and market penetration? the jury's out.

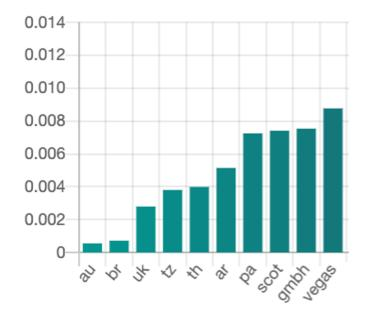


# And, finally...

EU ccTLD - combined abuse rates (%)



All TLD combined abuse rates (%)



"We are what we repeatedly do. Excellence, then, is not an act, but a habit."

Aristotle (ish)



### Conclusions

- EU ccTLD abuse rates are the lowest of any TLD block in the global market
- EU ccTLDs have significantly lower abuse rates than market share
- Correlations with data practices: many undertake data checks, but there
  is no uniform picture. Most commonly occurring are automated syntax
  validation and ad hoc checks in response to a query
- Other factors may contribute to the excellence of this group
- And finally, there are TLDs with abuse rates 10x lower than the best performing EU ccTLDs: .au, .br and .uk - more research needed!



# Questions?

Find out more at dnsrf.org

