NCAP Discussion Group | 17 February 2021 | 19:00 UTC Agenda:

- 1. Welcome and roll call
- 2. Update to SOI
- 3. Update on Study 2
- 4. Analysis of Leakage

- 5. Data Measurements / Board Questions
- 6. AOB

Table of Contents

ACTION ITEMS	1
SOI:	2
STUDY 2:	
PRESENTATION	
SLIDE 1: Agenda	
SLIDE 2: String Query Volume	
SLIDE 3: String Query Persistence	
SLIDE 4: String Query Persistence 2	
SLIDE 5: String Query Persistence 3	
SLIDE 6: String Query Rapid Volume Increase	5
SLIDE 7: IDN Strings	5
SLIDE 8: IDN String Query Volume	6
SLIDE 10: String Query Volume &b Source Affinity/Concentration	8
DISCUSSION	8

ACTION ITEMS

MEETING DATE	DESCRIPTION	OWNERSHIP
17 Feb 2021	Suggestion that a group workspace be utilized to start noting team's thoughts on what measurements to pursue, etc.	Team

No decision made on 17 Feb; suggest this	
be re-discussed at next meeting	

SOI: None

STUDY 2: SSAC sometimes sends docs to ICANN Legal to check it – very appropriate to do so and not giving ICANN unnecessary influence over documents. Study 2: conflict of interest text has been modified so we will send to LEGAL to review again. Next goes to BTC.

PRESENTATION:

Name Collision Analysis Data Analysis Part 2

SLIDE 1: Agenda

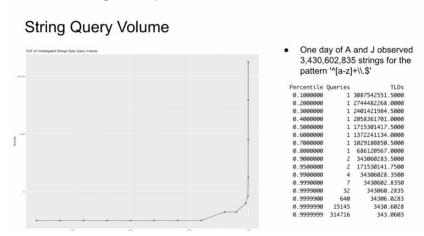
Agenda

"Can we predict what strings are going to make the Internet go boom and is there a way to mitigate any of these if we do discover them so?"

- 1. How big is the ocean? How many fish are in it? How many sharks?
- 2. Continue deliberating how we incorporate these data exploration case studies back into guidance that we must provide for the Board's 10 questions.

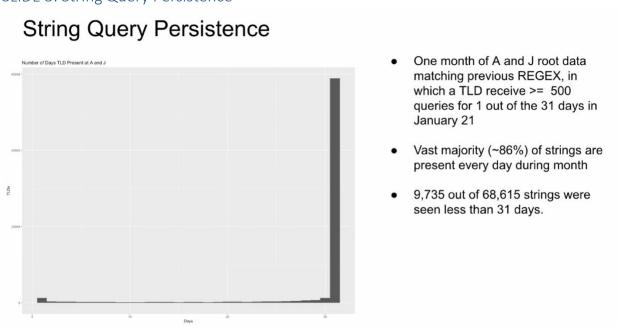
Want to determine distribution of query strngs

SLIDE 2: String Query Volume



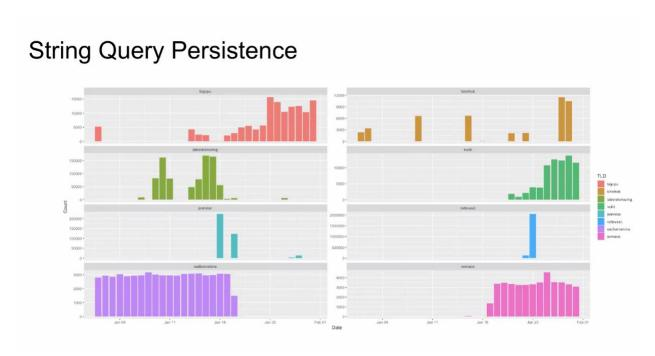
1 days worth of queries. String that contains only characters that are a thru z. 3 billion strings that matched that pattern, distinct strings ones. What is distribution of distinct strings look like in terms of query volume. 99% percentile are receiving less than 4 queries. Very limited pool. There is a finite # of strings we are looking at. Volumetric based strings is important context.

SLIDE 3: String Query Persistence



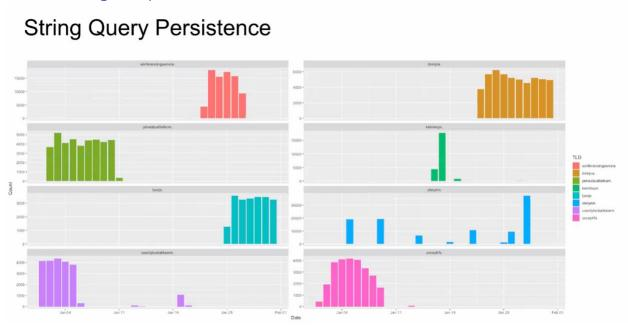
Frequency? Measured # of days we saw. 86% were seen daily. How long do you need to do a data capture then?

SLIDE 4: String Query Persistence 2



strings only present for 13-14 days out of 31 days. Why do some disappear? Do they fix their strings?

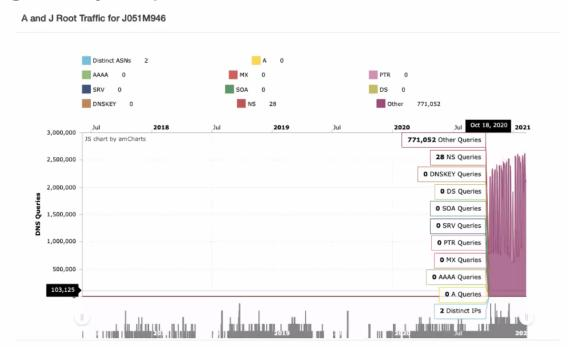
SLIDE 5: String Query Persistence 3



THESE were present for 6 or 7 days

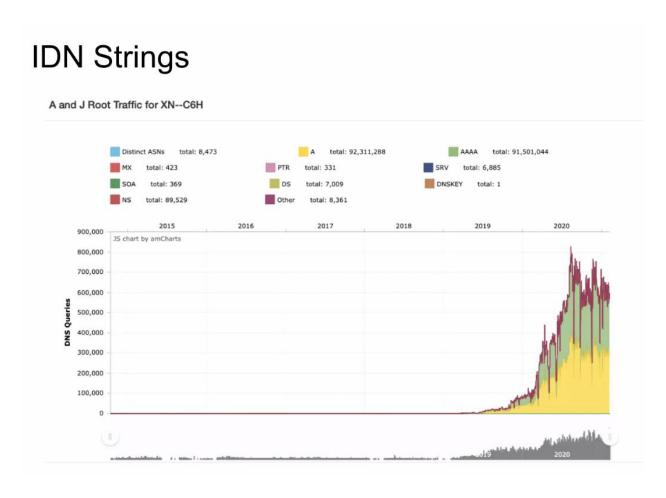
SLIDE 6: String Query Rapid Volume Increase

String Query Rapid Volume Increase



One Top string is j051md46 goes back 2018 then Oct 2020 the traffic becomes 2.5 million quieres per day. Temporal dependency

SLIDE 7: IDN Strings



A-Z only search excludes IDNs. Decent amount of IDN strings that are leaking up into the root.

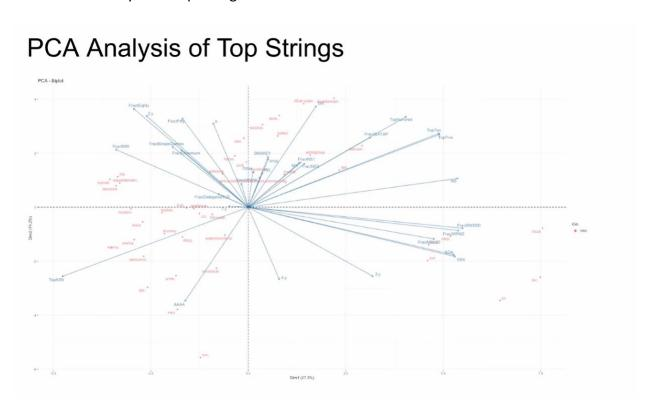
SLIDE 8: IDN String Query Volume

IDN String Query Volume

TLD \$	Return Type *	Total 0	A 0	AAAA 0	мх≑	PTR	SRV	SOA #	DS \$	DNSKEY	NS \$	Other	RD 0	Countries	ASN
xnc6h	NXD	467	258	229	0	0	0	0	0	0	0	0	0	2	1
xn—9hb	NXD	23871	21528	2221	0	3	0	0	83	0	23	0	0	31	72
xn6ii	NXD	68830	34541	34231	0	0	0	0	0	0	25	0	0	1	4
xnmgbqly7cvafr	NXD	231275	107	0	0	0	0	0	0	0	230920	0	0	5	4
xnmgb2ddes	NXD	233369	137	1	0	0	0	0	0	0	232690	0	0	5	4
xnmgbtf8fi	NXD	234777	101	0	0	0	0	0	0	0	233889	0	0	5	4
xnmix082f	NXD	246012	11	0	0	0	0	3	0	0	244875	19	0	4	4
xnnnx388a	NXD	260231	4	0	0	0	0	0	0	0	260022	27	0	5	4
xnmgba3a4fra	NXD	260869	3	0	0	0	0	0	0	0	260532	0	0	4	2
xnmgbqly7c0a67fbc	NXD	265647	0	0	0	0	0	0	0	0	265536	0	0	4	2
xnmgbai9a5eva00b	NXD	265667	0	0	0	0	0	0	0	0	265444	0	0	4	2
xnmgberp4a5d4a87g	NXD	265673	0	0	0	0	0	0	0	0	265549	0	0	4	2
xn0qah2a36aa4215c	NXD	289503	145765	143891	0	0	0	0	0	0	0	3	0	4	12

xn--c6h = ♡

SLIDE 9: PCA Analysis of Top Strings



اليمن

澳门 臺灣

□,′-

Lower left hand corner: stings focused on traffic heavily anchored or biased within a specific set of ASNs

SLIDE 10: String Query Volume &b Source Affinity/Concentration

String Query Volume & Source Affinity/Concentration

tld	request_count	sld_count	qname_count	dstip_count	dstip24_count	asn_count	date
dhcp	73,079,967	830,634	5,611,411	34,629	8,909	2,900	2021-02-08
svc	47,726,588	101,497	12,498,196	30,224	6,832	2,605	2021-02-08
bbrouter	30,787,187	5,094,605	5,919,697	22,241	4,779	2,033	2021-02-08
novalocal	11,386,555	76,386	596,335	24,298	6,961	2,626	2021-02-08
openstacklocal	10,680,435	201,293	2,090,396	31,036	6,416	1,746	2021-02-08
sercomm	10,395,878	476	8,555,996	4,945	1,498	510	2021-02-08
telus	9,178,900	2,933,467	2,991,455	11,134	3,005	922	2021-02-08
realtek	9,150,083	4,868,688	5,085,186	28,208	6,342	2,959	2021-02-08
coship	9,021,391	4,227,154	4,287,714	3,753	739	267	2021-02-08
ctc	7,201,080	900,629	1,468,549	11,942	2,746	711	2021-02-08
unite	5,412,302	59	414	361	172	95	2021-02-08
dummy	2,499,527	23,393	24,677	39,522	15,992	6,761	2021-02-08
neo	2,388,550	2,704	587,488	3,168	915	409	2021-02-08
envoy	1,529,341	5,021	5,205	3,860	274	84	2021-02-08
qto	27,265	170	334	315	76	27	2021-02-08
modern	884	191	254	449	208	113	2021-02-08

Can a proactive outreach or remediation effort tactually prevent or reduce that risk because you have the ability to talk to a narrower group of perpetrators.

Jeff: Do each of these tlds meet the persistence of 30 days out of 30days? Matt: yes, assume that.

Jeff: each of these tlds, do you know any of them associated with a particular company, etc? Matt: some are ISP Manufacturers are easy to identify. Other ones you have to look at ASNs it is leaking from to figure out – find source

DISCUSSION

MEASUREMENTS WE SHOULD CATALOGUE AROUND WHAT QUESTIONS WE SHOULD ASK DATA SOURCES/PROVIDERS?

Jim: now we need to figure out what is next. What other analysis should we do? Review Board questions.

Matt: .corp/.home/.mail were specified for review by the Board.

Rod: create a group work space to start writing down measurements we want and discuss each. If you have a string you see in A & J data or diddle data and there is a chance for minimization do we want to collect a list of those and ask recursive operators about what distribution looks like. About corp/.home/.mail we have a lot of data- lets start testing the measurements we have proposed

Jeff: we are talking about finite set of strings. From that set will se determine what correlations we can make and advise the board for future applications. Do we think there is a need to go down another level to strings that haven't met the high%. Will we decide that below a certain threshold it is safe (or not worth look at?

MATT: qualitative component. What guidance to give when you don't have traffic data to do a risk assessment but the string itself is using a word that has potential risk or harm (like .nuclear)

JIM: unlikely that we can provide a black and white algorithm that the Board can use to judge any case. Instead we will give them tools to use but also need to use their judgement. Regarding Matt's data: