

ATLAS III

The Third At-Large Summit ICANN66 Montreal, Canada 4-7 November 2019

THE APPLICANT SELECTION PROCESS Part 1 – APPLICANT



AT-LARGE SUMMIT III HOME PAGE







What is the At-Large Summit?

The ICANN At-Large Advisory Committee (ALAC) along with the At-Large community will hold a third At-Large Summit (ATLAS III) at ICANN66 Montréal, Canada in November 2019.

ATLAS III will be an assembly of the future leaders of At-Large, focused on developing and nurturing their abilities to become thought leaders and change agents who will effectively implement what has resulted from the At-Large Review Process.

ATLAS III dates: Monday 04 to Thursday 07 November 2019

ATLAS III Travelers: Sixty At-Large members will be invited to participate in ATLASIII in addition to the regular At-Large leadership.

https://community.icann.org/display/ATLAS3/At-Large+Summit+III+Home



AT-LARGE SUMMIT III HOME PAGE

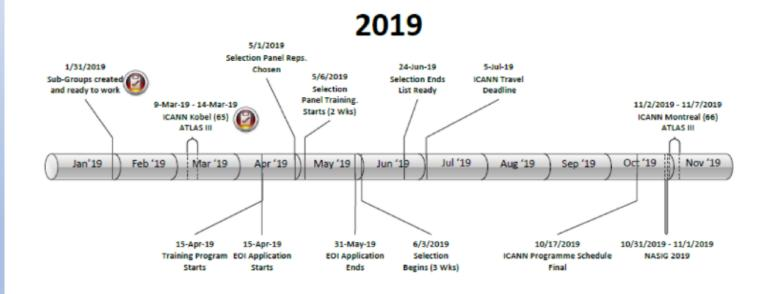
2

ATLAS III APPLICATION

Application forms are now available. Click onto the link in the above box to access the form.

The application is divided into two parts. The first part is critical – it assesses whether you belong to At-Large; you have completed a series of compulsory courses about ICANN and what it does; and you are already an active member within At-Large or in another section of ICANN, on behalf of At-Large. You will only qualify to move onto the second part of the application, if you complete these first questions appropriately. <u>Click here to read more.</u>

ATLAS III TIMELINE



Pre-ATLAS III Activities

ATLAS III Overview

ATLAS III Overview Chart



ATLAS III APPLICATION GUIDELINES

AT-LARGE GATEWAY

At-Large Website

ALAC

RALOs

At-Large Governance

At-Large Reports

Policy Comments & Advice

Working Groups

ICANN Meetings: Community Forums, Policy Forums and Annual General Meetings

At-Large Summit (ATLAS III)

At-Large Review Implementation Plan Development

+ Expand all - Collapse all

- Y At-Large Summit III Home
- > 2017-12-14 ATLAS III Organizi.
- 2018-09-21 ATLAS III Organizi.
- 2018-10-04 ATLAS III Organizi.
- > 2018-12-06 ATLAS III Organizi.
- > 2018-12-14 ATLAS III Organizi.
- > 2018-12-21 ATLAS III Organizi.
- > 2019-01-10 ATLAS III Organizi...
- > 2019-01-23 ATLAS III Working...
- > 2019-03-29 ATLAS III Organizi.
- > 2019-04-01 ATLAS III Organizi.
- > 2019-04-09 ATLAS III Organizi.
- ATLAS III Application Guidel...
- > ATLAS III Leadership Develop..
- > ATLAS III Programme Working.. * Online Training Courses

Dashboard / At-Large Summit III Home 🏻 🚳 🔈 21 view(s)





ATLAS III Application Guidelines

This page lists all the requirements for participating in the third At-Large Summit which will be held at ICANN66 in Montreal, Canada, 4-7 November 2019.

THE ATLAS II APPLICATION FORM

- EN Click here to access the ATLAS III APPLICATION Form | Download PDF Version
- ES Haga clic aguí para acceder al formulario de SOLICITUD ATLAS III | Descargar la versión PDF
- FR Cliquez ici pour accéder au formulaire de candidature à ATLAS III | Télécharger la version PDF
 - 1. The application is divided into two parts. The first part is critical it assesses whether:
 - a You are a formal member of At-Large Section 3 Your current At-Large Affiliation
 - b. Your knowledge of ICANN and how it works Section 4 ICANN and its Ecosystem. This will expect you to complete a series of compulsory study courses.
 - c You are already an active member within At-Large or in another section of ICANN, on behalf of At-Large
 - i. Section 5 Your Participation in RALO and ALAC Activities
 - ii. Section 6 Your contributions to At-Large
 - 1. Your contributions in policy inputs and reviews
 - 2. Your contributions in Outreach and Engagement for At-Large
 - 2. You will only qualify to move onto the second part of the application form if you can complete all the questions in the first sections appropriately.
 - 3. The second part will assess your experience and potential capacity according to a set of criteria that were considered important skills and abilities for our policy leaders in At-Large
 - a. These criteria were selected by Leadership Development Team (LDT) subgroups who were made up of members from At-Large who specifically volunteered to contribute to the selection of travellers to ATLAS III in Montreal.
 - b. In this final section, you will be asked to provide details of the contribution you have made to At-Large or ICANN to demonstrate your own practical experience, abilities and skills
 - i Section 7 Your Skills and Experience
 - 1. Collaborative, skills in team building
 - 2. Ability to lead, motivate, inspire and build consensus
 - c. This section will be evaluated by the regionally-selected ATLAS III APPLICANT SELECTION COMMITTEE.



ATLAS III APPLICATION GUIDELINES 2

3 2019-01-10 AILAS I... 2 2019-01-23 AILAS I... 2 2019-03-29 AILAS I... 3 2019-04-01 AILAS I... 2 2019-04-09 AILAS I...

ATLAS III Applicat...

; ATLAS III Leadershi... ; ATLAS III Program...

« Online Training Cou...

THE ATLAS III PREP COURSES

Section 4 of the Application Form (ICANN and its Ecosystem) introduces the expectations of the ATLAS III Program Committee that everyone who is accepted onto the ATLAS III Program will already have full basic knowledge of ICANN and how it works. Invitation to attend.

There are two types of courses available;

- 1. Webinars which are available in English, French and Spanish.
- 2. ICANN Learn courses which are only available in English

The courses offered in either course program, will cover the same content so that you can choose either of the courses to complete a particular topic. But you MUST complete at least one.

- There will be notices sent out to At-Large notifying potential applicants about when the courses will be available, or you can click here to get the schedule directly.
- . Completing a webinar course means that you must attend the whole course, and NOT arrive more than 10 minutes after the start of the webinar. There will be questions asked at the end of each webinar
- Completing a course in ICANN Learn is monitored internally so the program records how much of each course is completed by each learner.

THE WEBINAR PROGRAM

When you are notified about the start of the ATLAS II webinar programme you will be given two chances to view the webinar. The presenters have agreed to offer the webinar twice in order to allow people a time on different sides of the world to take to minimum, you do each of the topics either on the Webinar or the ICANN Learn programs. You can do both if you want to.

TOPICS:

- 1. Domain Names (based on our selection of "Domain Names Demystified")
- GNSO (based on our selection of "Introduction to the GNSO")
- ccNSO (based on our selection of Onboarding: ccNSO*)
- 4. GAC (based on our selection of Onboarding: Governmental Advisory Committee (GAC)
- 5. Cybersecurity (based on our selection of Cybersecurity Basics)

THE ICANN LEARN PROGRAM

The ATLAS III ICANN Learn Programs have been organised under the ICANN Learn Management system into a Curriculum especially for our ATLAS III Participants.

ICANN Learn PREP COURSE CURRICULUM:

- 1. Domain Names Demystified
- 2. Introduction to the Generic Names Supporting Organization (GNSO)
- Onboarding: Country Code Names Supporting Organization (ccNSO)
- 4. Onboarding: Governmental Advisory Committee (GAC)
- 5. Cybersecurity Basics

HOW TO ACCESS THE ICANN LEARN CURRICULUM

The ATLAS III Prep courses on ICANN Learn may be accessed through logging onto ICANN Learn (https://learn.icann.org).

Use the enrollment key "ATLASIII" to be automatically enrolled in the pre-selected curriculum.

Please note that these courses are available in EN only.

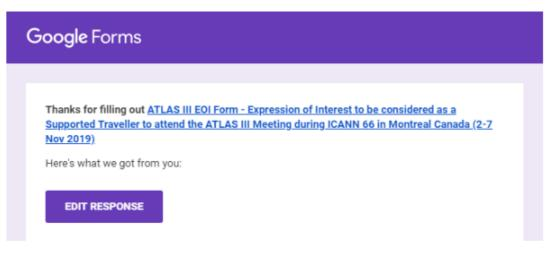


ATLAS III APPLICATION GUIDELINES 3

IMPORTANT TIPS FOR COMPLETING YOUR APPLICATION SUCCESSFULLY

1. Please ensure that the email address you provide in Section 1 is correct.

After you have submitted your application you will receive an acknowledgement with a full record of your completed application form. The email will also provide you with a link that will enable you to EDIT your form if you want to change anything or to update your course completion section.



You will not be able to make any changes after the closing date. You will be assessed on the last application form that was submitted.

2. The ATLAS III Programme in Montreal will mainly be in English.

While we are offering French and Spanish translations of the Application Form we would prefer that **you please try to answer your questions in English**. This is because not all of the members of the ATLAS III Selection Panel will be able to read in French or English (and it may not be possible to translate the text on the scoring matrix). Most of the answers in Section 1 just require a click of your mouse, but if you qualify to move onto the full application, then this is where you will need to be able to explain what skills and experience you have.

We would recommend that you ask a friend or one of the RALO Leaders if you have any questions with the application form. Dont make your answers to long and complicated. The panel members will not be worrying about spelling or grammatical errors.



ATLAS III ONLINE TRAINING COURSES

Online Training Courses

Created by Gisella Gruber, last modified by Heidi Ullrich on Apr 15, 2019

A set of five ATLAS III Prep courses related to ICANN are required to complete the ATLAS III application.

The ATLAS III Prep courses are:

- 1. Domain Names Demystified
- 2. Introduction to the Generic Names Supporting Organization (GNSO)
- 3. Onboarding: Country Code Names Supporting Organization (ccNSO)
- 4. Onboarding: Governmental Advisory Committee (GAC)
- 5. Cybersecurity Basics

All five required ATLAS III Prep courses must be completed before the ATLAS III application deadline of 31 May 2019 to qualify for consideration to participate in ATLAS III.

There are two options to complete these required courses:

OPTION ONE is through ICANN Learn (https://learn.icann.org); where these courses are available only in English. Use enrollment key ATLASIII to be automatically enrolled in the pre-selected curriculum.

OPTION TWO is through ATLAS III Webinars conducted real-time in multiple languages. While the exact dates and times for each Live Webinar will be announced separately, they will all be conducted prior to the end of the ATLAS III application period.

ATLAS III Webinars:

TOPICS:

- 1. Domain Names (based on our selection of the ICANN Learn "Domain Names Demystified")
- 2. GNSO (based on our selection of "Introduction to the GNSO")
- 3. ccNSO (based on our selection of Onboarding: ccNSO")
- 4. GAC (based on our selection of Onboarding: Governmental Advisory Committee (GAC)
- 5. Cybersecurity (based on our selection of Cybersecurity Basics)

SCHEDULING:

The Webinars will be held between 22nd April and 20th May 2019 in English with French and Spanish interpretation.

The dates and times will be published shortly!

IMPORTANT:

To meet the attendance requirements for ATLAS III, participants must join both the Adigo Bridge as well as the Adobe Connect Room no more than 10 minutes after the scheduled start time.



ATLAS III

The Third At-Large Summit ICANN66 Montreal, Canada 4-7 November 2019

THE APPLICANT SELECTION PROCESS Part 1 – SELECTION



APPLICATION SELECTION COMMITTEE

- The RALOs requested and have been assigned the responsibility to select their regional member of the Application Selection Committee.
- This person must be selected by the RALO by 1 May 2019 and must be able to meet the following criteria:
 - provide evidence that they have had some experience in the selection of people for leadership positions
 - provide evidence that they have been a chair or co-chair of an At-Large Working Group or an active participant and representative of At-Large on an ICANN Cross-Community Working Group
 - be knowledgeable about ICANN policy and have been an active participant in the CPWG or ICANN working groups on policy issues
 - be prepared to do training for their selection committee participation and learning how to assess each application using the ATLAS III scoring matrix
 - be prepared to participate in the selection process which may require the evaluation of potentially over 100 individual applicants.
 - This position does not come with a travel component, unless the person is already a funded traveller
 - Noone who was on an ATLAS Working group is eligible to stand for this regional position.

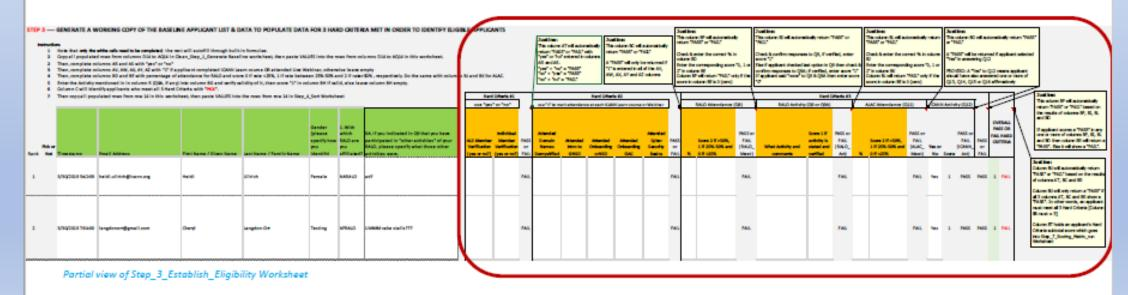


ATLAS III SCORING MATRIX

Scoring Matrix Proposal – The Steps

Step 3

- Replicate the Step_2_Duplicate_Baseline Worksheet into Step_3_Establish_Eligibility Worksheet which acts as the
 working sheet
- · Staff to conduct verification of 3 Hard Criteria and enter scores in columns with orange headers
- Model will auto-process entries to show which applicants have met all 3 Hard Criteria with a "PASS" in the far right column and "PICK" in the 2nd column





ATLAS III SCORING MATRIX 2

Scoring Matrix Proposal – The Steps

Step 6

- · Get and input Selection Committee Scores
- · And let Model run to generate results in Step 7

STEP 6 — STAFFTO INPUT SELECTION COMMITTEE SCORES													
				Summery of Scores for Selection Committee Member 83.	Summary of Sums for Selection Committee Member IS	Summary of Scores for Selection Committee Member 88	Summery of Source for Sales/Son Committee Member 84.	Suremary of Source for Selection Connection Member 85					
Rank	Eligible Applicants												
	THESE COLUMNS AUTOPOPULATI FROM they 2. Severate, Serving Metric Workshops			COMM COMM COMM COMM COMM COM COM COM COM	QUAN QUAN QUAN QUAN QU'IN QUA QUA QUA QUI QUI	GUAN GUAN GUAN GUAN GUYN GUR GUR GRON GUU GUU	COME COME COME COME COME COME COME COME	QUAN QUAN QUAN QUAN QU'A QUA QUA QUA QUI QUI					
	First Name / Given Name Sast Name / Fargly Name 5440												
1	Herd	Ullinoh	NAMED	4 3 3 4 3 4 4 4 3	4 4 4 4 4 4 4 4	4 4 4 4 4 4 4 4	3 4 3 4 3 3 3 3 3 3	3 4 3 4 4 3 4 4 3 3					
	Charyl	Langton-Orr Smith	APRAID APRAID	0 0 0 4 1 8 8 2 2 2	0 0 0 4 1 8 8 2 2 2	0 0 0 4 1 2 8 8 2 1	0 0 0 4 1 8 8 8 2 2	0 0 0 4 1 1 1 1 1 1					
	Burden's	Carrence	MONEO	2 4 2 5 1 1 2 8 4 5	2 4 2 8 1 1 2 8 4 8	2 4 2 8 1 1 2 8 4 8	2 4 2 5 1 1 2 5 4 5	2 4 8 8 2 1 2 8 4 8					
- 1	A	A	APRAGO	1 1 1 1 1 4 2 8 8 2	8 1 1 1 1 4 2 8 8 2	1 1 1 1 1 4 2 1 1 1	1 1 1 1 1 4 2 1 1 2	4 1 1 1 1 1 1 1 1 1					
			APRAGO	1 2 2 0 1 2 4 2 1 1	2 1 2 0 8 2 2 2 8 8	2 1 2 0 8 2 4 2 8 8	8 2 2 0 8 2 4 2 8 8	4 1 2 0 8 2 8 2 2 8					
7	c	c	APRILID	8 8 1 1 1 2 1 1 4 4	4 4 1 1 1 1 1 1 1 1 1	1 4 1 1 1 2 1 1 1 1	8 8 1 1 1 1 1 1 1 1 1	4 4 1 1 1 1 1 1 4 4					
	D	0	MONEO	1 1 2 2 1 1 1 1 1	4 2 2 4 1 1 2 1 1 1	1 1 1 1 1 1 1 1 1 1 1 1	0 2 2 8 1 2 8 8 2 2	4 1 8 8 4 9 8 2 9 8					
			NAMED	1 1 1 1 1 1 1 1	1 1 1 1 1 1 1 1 1 1 1	8 2 2 1 4 8 2 8 2 1	1 4 2 1 4 2 0 1 1 1	1 4 4 2 3 1 3 3 1 3					
10			MONIO	1 1 1 1 1 1 1 1 1	2 1 4 1 1 8 8 1 8 4	1 4 1 1 1 2 1 1 4 1	1 0 0 1 4 2 5 1 1 0	1 1 1 1 1 1 1 1 1 1 1					
12	:	:	APRAGO	4 1 1 1 1 1 1 1 1	1 1 4 2 1 2 1 2 1 4	4 8 8 8 8 2 1 2 4 1	1 1 8 0 0 8 0 1 8 1	4 1 8 8 0 8 0 8 8 2					
11		i i	APRILO	1 2 1 1 4 1 1 2 2 2	1 1 1 2 2 1 2 1 1 4	2 4 1 1 4 1 4 4 1 2	1 2 0 1 4 0 0 1 1 2	1 1 1 1 0 0 2 1 4 1					
34		i i	APPUAD	1 1 1 4 1 1 1 1 4 1	1 1 1 1 1 1 1 1 1 1 1 1	2 2 2 1 1 1 1 2 2 1 2	1 4 1 4 9 1 1 1 4 4	4 1 1 1 2 1 4 1 2 1					
18	E	E .	BURNACO	1 1 1 4 1 1 1 1 1 1	1 1 1 4 1 1 2 4 1 4	1 1 1 4 4 1 1 1 4 4	2 2 2 1 3 2 1 8 4 8	1 4 0 1 4 1 4 1 0 1					
38		E.	APPUAD	1 1 1 1 1 1 1 1 1 1 1	1 1 1 1 1 1 1 1 1	4 8 1 1 2 8 8 4 8 2	1 0 0 8 1 2 1 8 2 1	1 8 0 0 1 4 0 3 2 2					
17		M	APRAID BURAID	1 1 1 2 8 4 8 8 1 1	5 5 4 1 5 5 2 3 4 4	1 4 5 5 5 5 5 6	3 4 5 4 5 1 2 4 0 5	1 2 1 1 4 4 4 2 0 1					
15		*	BURNES	8 8 8 8 8 8 8 2 2 1 1	3 8 1 8 2 8 4 2 8 8	1 1 1 2 1 1 2 1 1 1 1 1 1 1 1 1 1 1 1 1	4 4 0 0 1 8 8 1 8 8	8 8 6 2 3 6 8 8 8 8					
20		ř	MONIO	4 8 1 8 8 8 2 8 8 1	2 1 1 2 4 1 1 1 4 1	2 2 1 2 1 1 1 1 1 1	0 8 8 8 8 0 4 1 8 0	8 8 4 0 4 2 8 2 8 0					
21	9	q	NAMED	1 2 2 4 1 1 4 2 4 1	1 8 2 8 8 8 2 1 1 1	2 4 5 5 5 5 5 1 4 1	0 0 1 1 0 0 1 4 1 1	4 8 2 1 2 2 8 8 4 8					
22	i		APRAGO.	1 2 5 1 1 1 4 5 5 5	4 1 4 5 2 2 5 1 1 5	8 8 4 8 2 4 8 4 4 1	2 8 0 8 2 8 4 1 2 2	0 1 4 5 0 8 1 5 8 5					
28	8	1	APRAIC	1 1 8 8 1 8 8 8 4 2	1 8 4 8 8 8 1 1 8 8 4	2 8 1 4 8 8 8 1 8 4	8 0 4 1 4 2 8 4 8 2	8 1 8 8 1 4 8 2 2 8					
34	T	7	APRILO	1 1 4 4 4 1 1 1 1	5 5 7 7 8 6 6 6 7	0 2 8 8 4 0 2 2 4 8	2 8 8 8 8 2 1 1 1 6	1 4 1 8 0 1 0 1 1 1					
25	U		BURNAD	4 1 1 1 4 1 1 1 4 1	2 2 1 1 2 1 4 4 1 1	1 1 1 1 1 1 1 1 1 1	1 4 1 2 4 2 1 1 4 1	2 0 8 2 8 8 0 8 1 0					
26		ž.	MOME	1 1 2 1 1 2 1 1 4	1 2 1 1 2 4 2 4 2 8	1 1 1 1 2 1 4 2 1 0 1	4 2 4 2 8 2 2 2 2 2 2 2	1 1 1 1 1 1 1 1 1 1 1 1 1 1 1 1 1 1 1 1					
28	Ÿ	Ŷ	MONIO	2 2 2 4 2 1 4 4 2 1	1 1 1 1 1 1 1 2 1 1 2	8 2 1 8 8 1 2 8 2 8	1 2 1 1 1 2 2 2 1 1	2 0 4 1 1 1 1 1 4 1					
29	z .	1	MONEO	2 8 4 3 8 2 2 4 2 8	1 1 4 2 4 2 2 1 1 1	1 2 2 1 0 1 1 1 0	1 1 1 1 1 1 1 1 1 1 1	1 1 4 4 0 2 2 2 1 2					
80	AA.	AA	NAMED	4 3 4 3 5 5 4 4 4 4	2 8 1 4 2 2 8 8 4 2	8 2 1 8 8 8 2 8 4 2	8 8 2 8 8 8 3 4 6 2	4 0 8 2 2 8 1 2 0 4					
84	88	18	MONIO	1 1 1 1 2 1 1 2 2	1 1 1 1 1 1 1 4 1 4	4 4 1 8 8 8 1 1 1 1 0	2 1 2 1 2 1 1 1 1 1	2 4 3 3 4 9 4 3 3 3					
82		cc	MONEO	1 1 4 4 1 1 1 1 1 1	2 2 8 1 8 8 8 8 8 8	8 8 1 8 0 8 2 8 2 4	1 1 2 1 1 1 1 1 1 1	1 1 1 1 1 1 1 1 1 1 1 1					
88	00	00	APRAID APRAID	1 4 1 1 1 1 1 1 1	2 4 5 1 5 1 1 1 4 5	8 8 0 2 8 8 4 8 0 8	8 8 2 1 2 4 8 8 8 8	0 1 1 1 1 1 1 1 1					
34		-	MANUE.	1 1 1 4 1 2 1 1 4 1	1 1 1 1 1 1 1 1 1 1 1 1	1 8 8 6 8 6 8 1 1 1	1 1 2 1 2 1 4 1 1 1 1	0 6 1 1 1 2 0 6 1 2					
36		96	APRILO	1 1 1 1 1 1 1 1 1	4 1 2 5 5 6 1 5 6 1	4 8 2 0 1 0 2 0 8 8	4 1 1 1 1 1 1 1 1 1	1 0 1 1 4 2 2 4 4 1					
87		HM	MONIO	2 1 4 1 1 2 1 4 1 2	1 1 1 1 4 4 1 1 4 1	1 2 0 1 1 1 4 4 1 1	1 1 1 1 4 1 1 1 4	1 1 1 2 4 0 1 1 1 1					
88	1	H .	APRILO	1 8 2 2 8 8 8 6 2 1	8 8 3 4 2 8 2 0 8 3	2 2 1 1 0 0 1 1 0 1	8 8 8 8 8 1 1 8 2 2	2 1 0 1 1 1 1 1 1 1					
	Partial view o	fStep_6_Get_SC_Scor	res Works	heet with sample data									



ATLAS III SCORING MATRIX 3 EXAMPLE OF THE FINAL STEP

Scoring Matrix Proposal – The Steps

Step 9

The last step merely requires the re-listing of successful applicants by Rank and RALO

1. Staff to derive from top 60 Applicants generated in Step J. Just worksheet																			
Who are the successful applicants for AFRALCP				Who are the successful applicants for APRALO?			W	Who are the successful applicants for EURALD?				Who are the successful applicants for LACRALO?				Who are the successful applicants for NARALO?			
Rank First Name / Given Nam	Last Name / Family Name	RALD check	R	ank First Name / Given Name	Last Name / Family Name	RALO check	Ra	nk First Name / Given Name	Last Name / Family Name	RALD check	R	nk First Name / Given Name	Last Name / Family Name	Will check	R	ank First Name / Given Name	Last Name / Family Name	RALD check	
1 2 GG	GG	AFRAIO	1	4 III		APRALO	1	ak	E	FURALO	1	7148	HH	MCRALO	1	1 Heidi		NARALO	
2 13 1	1	AFRAID	2	15 Cheryl	Langdon-Orr	APRALO	2	SHOOK	OCC.	FURALO	2	S P	P	MCRALO	2	6 AA	AA	NARALO	
3 22 XX	XX	AFRALO	3	16.5	5	APRALO	2	10 V	V	FURALO	2	11 7	2	MCRALO	2	9.72	72	NARALO	
4 23 J	j .	AFRAID	4	19 55	95	APRALO	4	17 AAA	MA	FURALO	4	12 F	F	MCRALD	4	18 €		NARALO	
5 37 GGG	GGG	AFRAIO	5	25 M	M	APRALO	5	24(U	U	RURALO	5	14 00	CC	MCRALO	5	18 E	E	NARALO	
6 39 UU	uu	AFRAID	6	27 M	н	APRALO	6	30,000	888	FURALO	6	21 G	6	MCRALO	6	20 Q	Q	NARALO	
7 47 L	L	AFRAIO	7	32 WW	WW	APRALO	7	33 0	0	RURALO	7	28 00	88	MCRALD	7	36 W	₩	NARALO	
8 50,000	000	AFRAID	8	34 00	EE .	APRALO	8	35 N	N	RURALO	8	29 X	K	MCRALD	8	26 00	00	NARALO	
9 54T	T	AFRAIO	9	41 R	R	APRALO	9	40 UUU	UUU	FURALO	9	31 00	QQ	MCRALO	9				
30 58 FF	EE	AFRALO	30	44 EEE	CEC	APRALO	10	45 RR	RR.	FURALO	30	36 000	000	MCRALO	10				
11 59 MM	MM	AFRAID	22	46 0	0	APRALO	21	46 NN	NN	ELRALO	21	40 Y	¥	MCRALD	21				
12			12	S1 KK	ICK	APRALO	12	56)CCC	CCC	FURALO	12	43 PP	99	MCRALD	12				
13			13	53 A	A	APRALO	13				12	49 Humberto	Carrasco	MCRALD	13				
54			34	55 00	00	APRALO	14				36	50 0	D	MCRALO	14				
15			25	60 FFF	FFF	APRALO	15				25	\$2 VV	W	MCRALO	15				
16			36				16				36				16				
17			17				17				17				17				
18			18				18				28				18				
19			29				19				29				19				
20			20				20				20				20				

Partial view of Step_8_Sort_List Worksheet with sample data